MIGHTY PLAYSETS! SERIOUS FUN!



Swing Kingdom

RESIDENTIAL & COMMERCIAL PLAYSET CATALOG

CONTENTS

PAGE

About Us 3
RESIDENTIAL PLAYSETS 4-51
Residential Set Index 6
Quality In Every Detail 8
Trailblazer Series 10
Mountaineer Series 20
Switchback Series28
Playhouse Series
Adventurer Series42
COMMERCIAL PLAYSETS 52-83
Commercial Set Index 54
Take a Look Inside 56
How To Build a Commercial Playground 58
Commercial Sets Ages 2-5 66
Commercial Sets Ages 5-1272
Commercial Sets Ages 2-1278
Customize Your Playset 84
Options & Accessories 85-97
Thank You & Warranty



Swing Kingdom

MIGHTY PLAYSETS. SERIOUS FUN.





ABOUT US

For loads of fun and family time, count on Swing Kingdom. A family operated manufacturer of premier vinyl playsets, we strive to design and build fine quality, affordable playsets perfect for children of all ages.

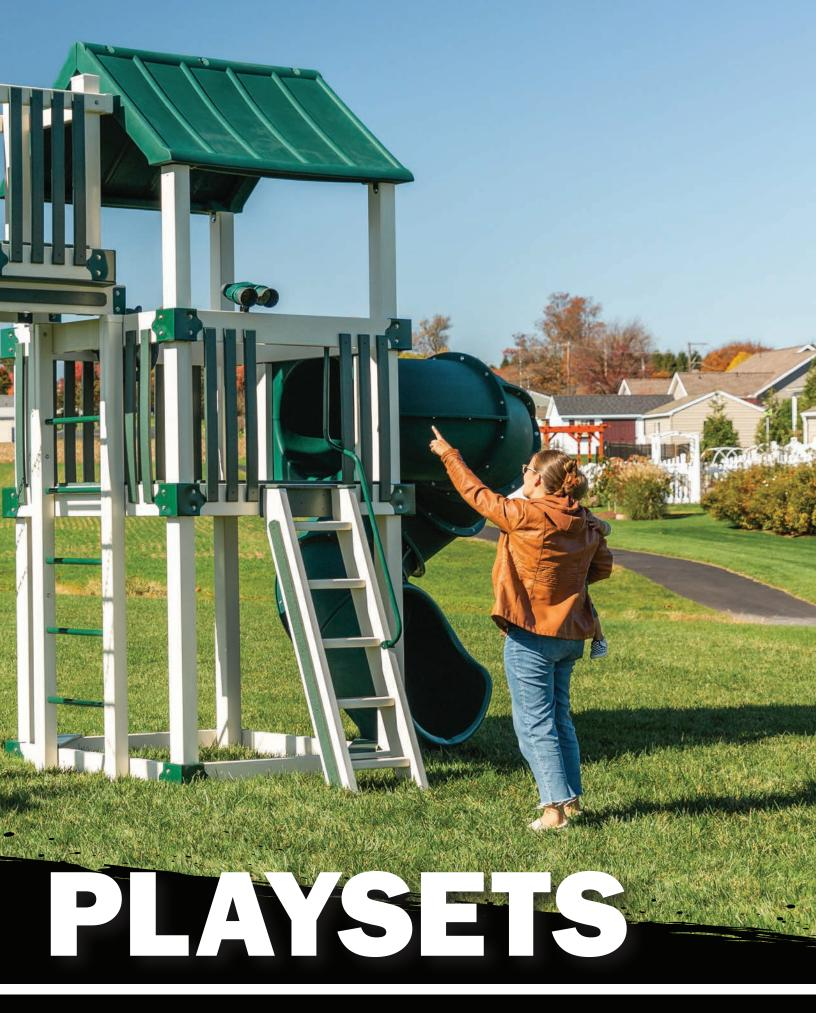
From the 500 square foot building where we started our business in 2000, to our current 43,000 square foot facility, Swing Kingdom has expanded to meet the growing demand for high quality, maintenance-free playsets. We were the first manufacturer to combine vinyl PVC and structural wood, along with stainless steel corner brackets and hardware for superior strength. Today, we continue to use only the finest quality materials to ensure safe, durable playsets built to offer years of enjoyment.

Our playsets are loaded with activities that will spark every child's imagination and encourage daily physical activity and never-ending fun!

Constructed with durable material, our residential vinyl playsets are a stress-free and maintenance-free way to encourage physical activity and a vivid imagination. Our Amish-crafted playsets are meant to last for years, making them a great investment for your backyard. Choose from a wide range of playsets and customize them to your needs!



RESIDENTIAL



TRAILBLAZER SERIES



Basecamp 22 page 12



Basecamp 35 page 13



Basecamp 44 page 14



Basecamp 55 Clubhouse page 15

MOUNTAINEER SERIES



Climber 35 page 22



Climber 55 page 23



Climber 55 Deluxe page 24



Climber 55 Turbo Deluxe page 25

PLAYHOUSE SERIES



page 36



Cabin Deluxe page 37



Kingdom Lodge page 38



Kingdom Lodge Deluxe page 39

ADVENTURER SERIES



Traverse page 44



Summit page 45



Fortress page 46



Explorer page 47



Basecamp 55 Stargazer page 16



Basecamp 55 Lookout

page 17



Basecamp 55 Fitness

page 18



Basecamp 77 Honeycomb

page 19



Mega Climber 55

page 26

Mega Climber 55 Deluxe page 27



Cottage Escape

page 40

Alpine Retreat

SWITCHBACK SERIES



Super 48 Turbo

page 30



Super 48 Sidekick

page 31



Super 59 Adventure

page 32



Super 59 Sports Tower

page 33



Obstacle Course

page 48



Pinnacle

page 49



Kingdom

page 50



Buccaneer

page 51

STANDARD COLOR OPTIONS

M/hita 9 Dad

White & Red

Almond & Red

White & Blue

Almond & Blue

White & Green

Almond & Green

White & Gray

Almond & Gray

Almond, Yellow & Red

PREMIUM OPTIONS

Chestnut Wood Grain & Red

95

Ash Wood Grain & Red

Chestnut Wood Grain & Green

45

Ash Wood Grain & Green

Chestnut Wood Grain & Blue

45

Ash Wood Grain & Blue

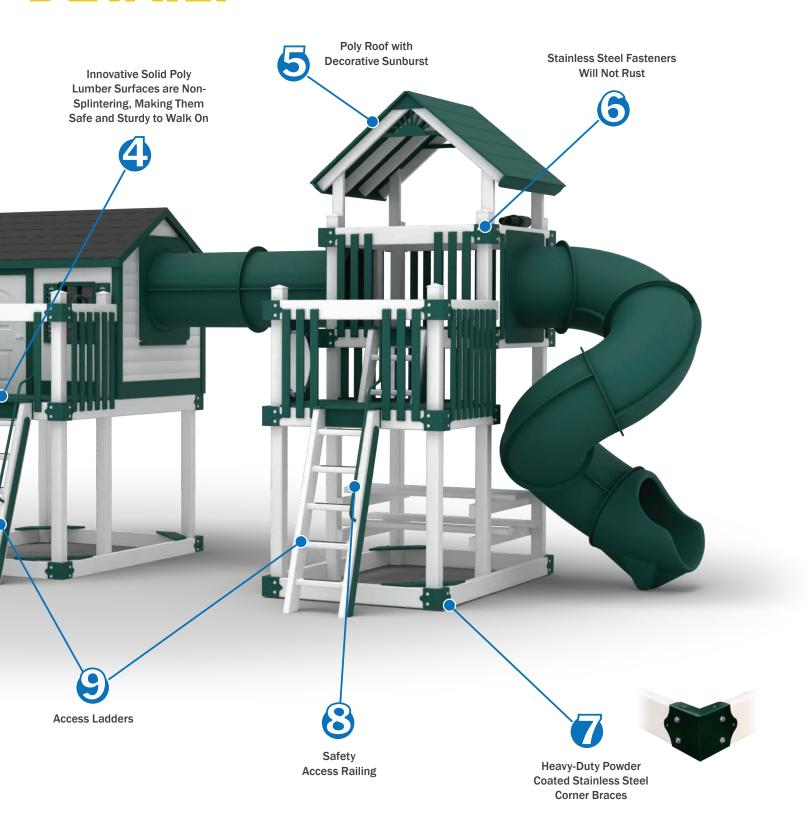
Chestnut Wood Grain & Gray

Ash Wood Grain & Gray

QUALITY IN EVERY



DETAIL!





TRAILBLAZER





Playset Size: 14' W x 15' D x 9' H Space Needed: 22' W x 24' D

Border Needed: 92'

Recommended Amount of Rubber Mulch: 2 Tons

Tower: 2' x 2' Deck Height: 5'

Access: 5' Access Ladder w/ Railing

Slide: 10' Waterfall

Swing Beam: 2 Position Single Swings: Baby Swing, Belt Swing

Anchors: 4





Playset Size: 22' W x 12' D x 13' H Space Needed: 30' W x 20' D

Border Needed: 100'

Recommended Amount of Rubber Mulch: 2 Tons

Tower: 3' x 5' Deck Height: 5'

Access: 5' Access Ladder w/ Railing

Roof: 3' x 8' Canvas w/ Flags


Slide: 10' Waterfall

Swing Beam: 3 Position Single

Swings: Belt Swing, Trapeze w/ Rings, Rubber Infant Swing

Fun Item: Ship's Wheel

Anchors: 2





Playset Size: 17' W x 16' D x 11' H Space Needed: 26' W x 24' D

Border Needed: 100'

Recommended Amount of Rubber Mulch: 2 Tons

Tower: 4' × 4' Deck Height: 5'

Access: 5' Access Ladder w/ Railing, 3' x 5' Rock Wall w/ Rope

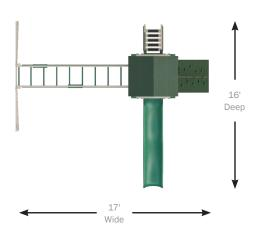
Roof: 4' x 4' Poly Slide: 10' Waterfall

Swing Beam: 3 Position Climber

Swings: 2 Belt Swings, Trapeze w/ Rings

Fun Item: Binoculars

Anchors: 2





Playset Size: 12' W x 15' D x 12' H Space Needed: 20' W x 24' D

Border Needed: 88'

Recommended Amount of Rubber Mulch: 2 Tons

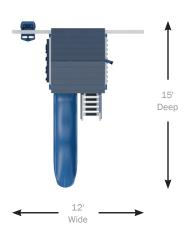
Tower: 5' x 5' Deck Height: 5'

Access: 5' Access Ladder w/ Railing, 5' x 5' Vertical Rock Wall

Roof: 5' x 5' Poly Slide: 10' Avalanche

Swing Beam: 2 Position Cross Beam Swings: Baby Swing, Belt Swing

Fun Items: Telescope, 5' x 5' Clubhouse Decking, 3 Clubhouse Walls, 2 Hand Bars





Playset Size: 19' W x 19' D x 14' H Space Needed: 28' W x 28' D

Border Needed: 112'

Recommended Amount of Rubber Mulch: 3 Tons

Tower: 5' x 5' Deck Height: 7'

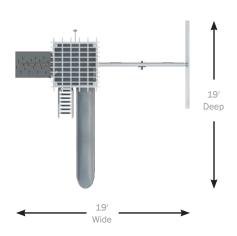
Access: 7' Access Ladder w/ Railing, 3' x 7' Rock Wall w/ Rope

Roof: 5' x 5' Pergola Slide: 14' Avalanche

Swing Beam: 3 Position Single High

Swings: (2) Belt Swings High Beam, Rubber Infant Swing High Beam Fun Items: 7' Fire Pole, Telescope, Ship's Wheel, 5' x 5' Picnic Table

Anchors: 2





Playset Size: 18' W x 19' D x 13' H Space Needed: 26' W x 28' D Border Needed: 108'

Recommended Amount of Rubber Mulch: 3 Tons

Tower: 5' x 5'

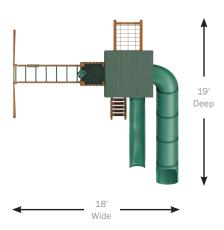
Deck Height: 5' w/ Extra 7' Landing

Access: 5' Access Ladder w/ Railing, Tall Tower Mounting Ladder,

4' x 5' Cargo Net

Roof: 5' x 5' Lean-To (1' Higher) Slides: 10' Waterfall, 7' Sidewinder Swing Beam: 3 Position Climber Swings: 2 Belt Swings, Trapeze w/ Rings Fun Items: Binoculars, 32" x 36" Lookout

Anchors: 2





Playset Size: 25' W x 17' D x 12' H Space Needed: 34' W x 26' D

Border Needed: 120'

Recommended Amount of Rubber Mulch: 3 Tons

Tower: 5' x 5' Deck Height: 5'

Access: 5' Access Ladder w/ Railing, 5' x 5' Vertical Rock Wall

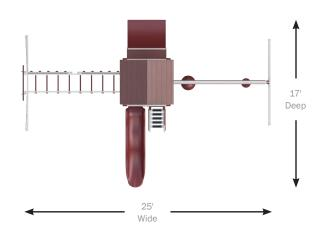
Roof: 5' x 5' Poly Slide: 10' Avalanche

Swing Beam: 3 Position Single, NOC Climber, w/ V-Climber,

and Salmon Ladder

Swings: Buoy Ball, Trapeze w/ Rings, Cyclone Disc Fun Items: 5' x 5' Clubhouse Decking, 8' Warp Wall

Anchors: 4





Playset Size: 23' W x 23' D x 13' H Space Needed: 32' W x 32' D

Border Needed: 128'

Recommended Amount of Rubber Mulch: 4 Tons

Tower: 7.5' x 7.5'

Deck Height: 5' w/ Extra 7' Landing

Access: 5' Access Ladder w/ Railing, 5' x 5' Vertical Cargo Net,

3' x 5' Bear Paw Climber w/ Rope

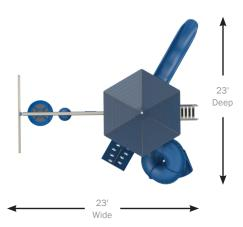
Roof: Hexagon

Slides: 7' Turbo Twister, 10' Avalanche Swing Beam: 3 Position Single

Swings: Belt Swing, Buoy Ball, Web Swing

Fun Items: Steering Wheel, Binoculars, 2 Hand Bars

Anchors: 2





MOUNTAINEER





Playset Size: 20' W x 12' D x 13' H Space Needed: 28' W x 20' D

Border Needed: 96'

Recommended Amount of Rubber Mulch: 2 Tons

Tower: 3' x 5' MC Deck Height: 5'

Access: 5' MC Ladder w/ MC Handrail, Rock Wall for MC Leg


Roof: 3' x 8' Canvas w/ Flags

Slide: 10' Waterfall

Swing Beam: 2 Position Single

Swings: Baby Swing, Belt Swing, 3-Rope Tire Swing

Anchors: 2





Playset Size: 12' W x 17' D x 13' H Space Needed: 20' W x 26' D

Border Needed: 92'

Recommended Amount of Rubber Mulch: 2 Tons

Tower: 5' x 5' MC Deck Height: 5'

Access: 5' MC Ladder w/ MC Handrail, Rock Wall for MC Leg,

Cargo Net for MC Leg

Roof: 5' x 5' Pyramid Slide: 10' Waterfall

Swing Beam: 2 Position Cross Beam

Swings: Belt Swing, Trapeze w/ Rings, 3-Rope Tire Swing

Fun Items: Steering Wheel, Telescope





*Shown in premium wood grain color.

DETAILS

Playset Size: $19' \text{ W} \times 17' \text{ D} \times 12' \text{ H}$ Space Needed: $28' \text{ W} \times 26' \text{ D}$

Border Needed: 108'

Recommended Amount of Rubber Mulch: 3 Tons

Tower: 5' x 5' MC Deck Height: 5'

Access: 5' MC Ladder w/ MC Handrail, Rock Wall for MC Leg,

Cargo Net for MC Leg

Roof: 5' x 5' Lean-To

Slides: 5' Sidewinder w/ Clear Section, 10' Avalanche

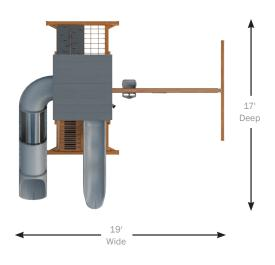
Swing Beam: 3 Position Single

Swings: Baby Swing, Belt Swing, Trapeze w/ Rings,

3-Rope Tire Swing

Fun Items: Telescope, Tic-Tac-Toe

Anchors: 2





Playset Size: 22' W x 17' D x 12' H Space Needed: 30' W x 26' D

Border Needed: 112'

Recommended Amount of Rubber Mulch: 3 Tons

Tower: 5' x 5' MC

Deck Height: 5' w/ Extra 7' Landing

Access: 5' MC Ladder w/ MC Handrail, Rock Wall for MC Leg,

Cargo Net for MC Leg

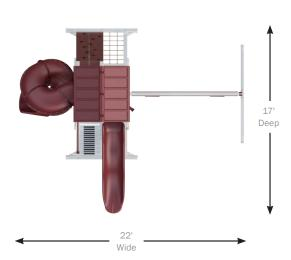
Roof: 5' x 5' Gable


Slides: 10' Avalanche, 7' Turbo Twister Swing Beam: 3 Position Single

Swings: (2) Belt Swings, Trapeze w/ Rings

Fun Item: Telescope

Anchors: 2





Playset Size: 30' W x 21' D x 15' H Space Needed: 38' W x 30' D

Border Needed: 136'

Recommended Amount of Rubber Mulch: 4 Tons

Towers: 5' x 5' MC, Mega 7' Deck for MC

Deck Heights: 5', 7'

Access: 5' MC Ladder w/ MC Handrail, Rock Wall for MC Leg,

Cargo Net for MC Leg

Roofs: (2) 5' x 10' Canvas w/ Flags


Slides: 10' Avalanche, 14' Avalanche, 7' Turbo Twister

Swing Beam: 4 Position Climber

Swings: Belt Swing, Trapeze w/ Rings, Rubber Infant Swing, Dual Rider, 3-Rope Tire Swing, Hammock Swing

Fun Item: Megaphone

Anchors: 2





Playset Size: 29' W x 23' D x 15' H Space Needed: 38' W x 32' D

Border Needed: 140'

Recommended Amount of Rubber Mulch: 4 Tons

Towers: 5' x 5' MC, (2) Mega 7' Deck for MC

Deck Heights: 5', 7'

Access: 5' MC Ladder w/ MC Handrail, Rock Wall for MC Leg,

Cargo Net for MC Leg, 3' x 7' Rock Wall

Roofs: (3) 5' x 10' Canvas w/ Flags

Slides: 10' Avalanche, 14' Avalanche, 7' Turbo Twister w/ Clear

Section, 7' Sidewinder w/ Clear Section

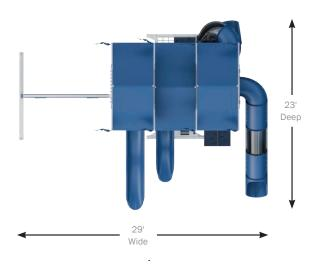
Swing Beam: 3 Position Single High

Swings: (2) Belt Swings High Beam, Trapeze w/ Rings High Beam,

Hammock Swing, 3-Rope Tire Swing

Fun Items: Binoculars, Ship's Wheel, 7' Fire Pole

Anchors: 2









Playset Size: 24' W x 11' D x 13' H Space Needed: 32' W x 20' D

Border Needed: 104'

Recommended Amount of Rubber Mulch: 2 Tons

Tower: 4' x 8'

Deck Heights: 5', 7'

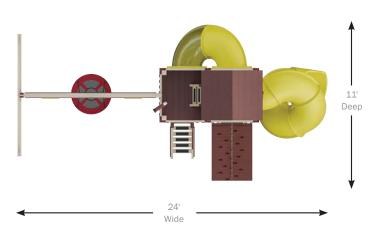
Access: 5' Access Ladder w/ Railing, 3' x 7' Rock Wall w/ Rope

Roof: 4' x 4' Poly Slide: 7' Turbo Twister

Swing Beam: 3 Position Single Swings: (2) Belt Swings, Web Swing

Fun Items: Binoculars, Telescope, Picnic Table Connector: Crawl Tunnel w/ Clear Section

Anchors: 2





Playset Size: 18' W x 18' D x 14' H Space Needed: 26' W x 26' D

Border Needed: 104'

Recommended Amount of Rubber Mulch: 3 Tons

Tower: 4' x 8'

Deck Heights: 5', 7'

Access: 5' Access Ladder w/ Railing, 3' x 7' Rock Wall w/ Rope

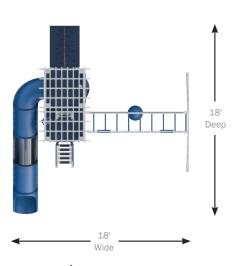
Roof: Double Pergola Roof

Slide: 7' Sidewinder w/ Clear Section Swing Beam: 3 Position Climber Swings: (2) Belt Swings, Buoy Ball

Fun Items: Binoculars, Telescope, Bubble Panel, Checkers Game Board,

4' x 4' Clubhouse Decking

Anchors: 2





Playset Size: 31' W x 17' D x 14' H Space Needed: 40' W x 26' D

Border Needed: 132'

Recommended Amount of Rubber Mulch: 4 Tons

Tower: 5' x 9'

Deck Heights: 5', 7'

Access: 5' Access Ladder w/ Railing, 4' x 5' Cargo Net,

5' x 7' Vertical Rock Wall

Roof: 5' x 9' Double Poly

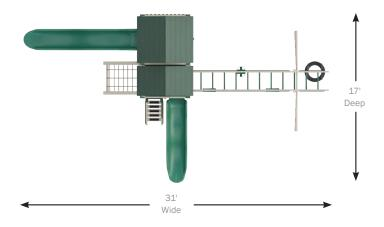
Slides: 10' Avalanche, 14' Avalanche Swing Beam: 4 Position Climber

Swings: (2) Belt Swings, Rubber Infant, 4-Rope Tire Swing

Fun Items: Binoculars, Ships Wheel, 5' x 5' Clubhouse Decking,

2 Hand Bars

Anchors: 2





Playset Size: 25' W x 21' D x 15' H Space Needed: 34' W x 30' D

Border Needed: 128'

Recommended Amount of Rubber Mulch: 4 Tons

Tower: 5' x 9' Deck Heights: 5', 7' Access: Staircase

Roof: 5' x 9' Double Lean-To

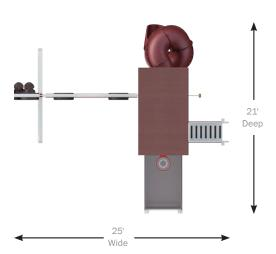
Slide: 7' Turbo Twister

Swing Beam: 4 Position Single High Swings: Trapeze w/ Rings High Beam, (2) 2-Rope Tire Swings High Beam

Fun Items: QB Challenge High Beam, 7' Fire Pole,

Buzzer Beater Hoops

Anchors: 2









Playset Size: 19' W x 17' D x 11' H Space Needed: 28' W x 26' D

Border Needed: 108'

Recommended Amount of Rubber Mulch: 3 Tons

Tower: 6' x 8' Playhouse w/ Window, (1) Extra Window w/ Shutters

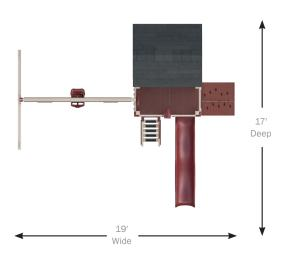
Deck Height: 5'

Access: 5' Access Ladder w/ Railing, 3' x 5' Rock Wall w/ Rope

Slide: 10' Waterfall

Swing Beam: 3 Position Single Swings: (2) Belt Swings, Baby Swing Fun Items: Ship's Wheel, Spotlight

Anchors: 2





Playset Size: 27' W x 19' D x 11' H Space Needed: 36' W x 28' D

Border Needed: 128'

Recommended Amount of Rubber Mulch: 4 Tons

Tower: 8' x 9' Playhouse Tower w/ (2) 3' x 8' Porches and (2) Windows w/ Shutters

Deck Height: 5', 7' Playhouse Landing

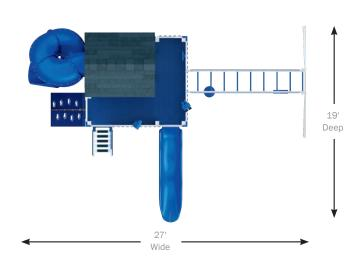
Access: 5' Access Ladder w/ Railing, 3' x 5' Bear Paw Climber w/ Rope

Slides: 10' Avalanche, 7' Turbo Twister Swing Beam: 3 Position Climber

Swings: Belt Swing, Cyclone Disc, Trapeze w/ Rings, 3 Rope Tire Swing

Fun Items: Steering Wheel, Binoculars, Spotlight

Anchors: 2





Playset Size: 20' W x 18' D x 13' H Space Needed: 28' W x 26' D

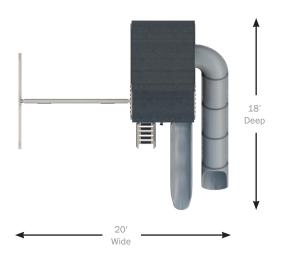
Border Needed: 108'

Recommended Amount of Rubber Mulch: 3 Tons Tower: 6' x 9' Kingdom Lodge w/ Window, (1) Extra Window

Deck Height: 5', 7' Playhouse Landing Access: 5' Access Ladder w/ Railing Slides: 10' Avalanche, 7' Sidewinder Swing Beam: 3 Position Single

Swings: (2) Belt Swings, Trapeze w/ Rings Fun Items: Ship's Wheel, Telescope

Anchors: 2





Playset Size: 22' W x 27' D x 13' H Space Needed: 30' W x 36' D

Border Needed: 132'

Recommended Amount of Rubber Mulch: 4 Tons Tower: 9' x 9' Kingdom Lodge w/ Window, (2) Extra Windows,

Deck Height: 5', 7' Playhouse Landing

Access: 3' x 5' Rock Wall w/ Rope, 4' x 5' Cargo Net,

12' Ramp w/ Rope

Slides: (2) 10' Avalanche, 7' Turbo Twister

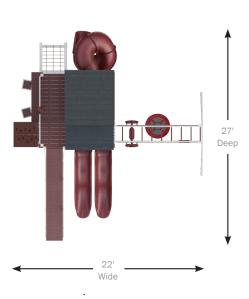
Swing Beam: 3 Position Climber

Swings: Belt Swing, Dual Rider, Web Swing

Fun Items: Binoculars, Steering Wheel, Telescope,

2' x 6' Lemonade Stand w/ (2) Stools

Anchors: 2







Playset Size: 38' W x 25' D x 15' H Space Needed: 46' W x 34' D Border Needed: 160'

Recommended Amount of Rubber Mulch: 5 Tons

Towers: 8' x 8' Playhouse Cottage w/ 4' x 8' Porch w/ 2 Windows, Loft Dormer, 5' x 5' MC, Mega 7' Deck for MC

Deck Height: 5', 7'

Access: 5' MC Ladder w/ MC Rail, Rock Wall for MC Leg, Cargo Net for MC Leg, Access Ladder to Loft

Roofs: (2) 5' x 5' Pyramid

Slides: 10' Avalanche, 14' Avalanche, 7' Turbo Twister

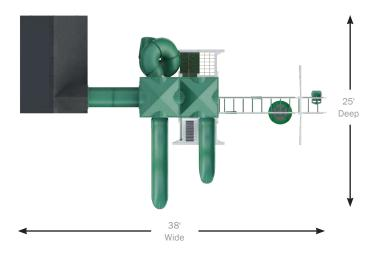
Swing Beam: 4 Position Climber

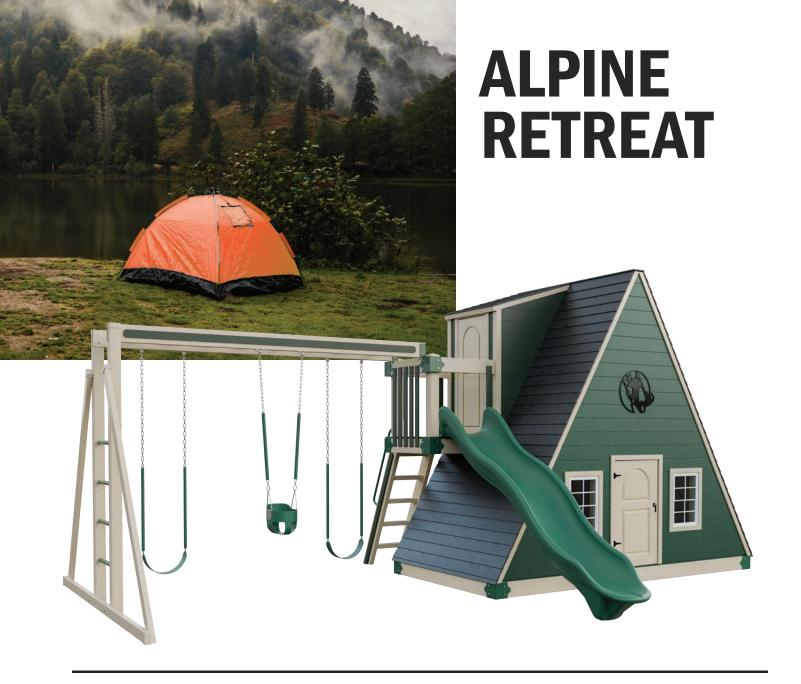
Swings: (2) Belt Swings, Baby Swing, Web Swing, Hammock Swing,

3-Rope Tire Swing

Fun Items: Megaphone, Spotlight Connector: 6'-6" Tower Tunnel

Anchors: 2





Playset Size: 23' W x 15' D x 10' H Space Needed: 32' W x 24' D

Border Needed: 112'

Recommended Amount of Rubber Mulch: 3 Tons Tower: 6' x 12' w/ Loft, (4) Windows, Loft Dormer w/ Door

Deck Height: 5'

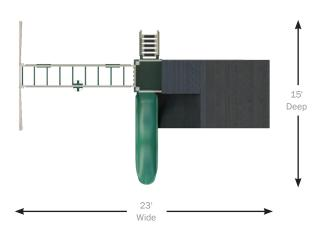
Access: 5' Access Ladder w/ Railing, Tower Mounting Ladder to Loft

Slide: 10' Avalanche

Swing Beam: 3 Position Climber

Swings: (2) Belt Swings, Rubber Infant Swing

Anchors: 2









Playset Size: 30' W x 22' D x 14' H Space Needed: 38' W x 30' D Border Needed: 136'

Recommended Amount of Rubber Mulch: 4 Tons

Towers: (2) 5' x 5' Deck Heights: 5', 7'

Access: Staircase, 3' x 7' Rock Wall w/ Rope

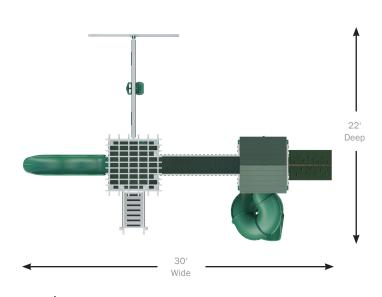
Roofs: 5' x 5' Poly, 5' x 5' Pergola Slides: 10' Avalanche, 7' Turbo Twister Swing Beam: 3 Position Single Swings: (2) Belt Swings, Baby Swing

Fun Items: Binoculars, Telescope, Steering Wheel,

5' x 5' Picnic Table, Tic-Tac-Toe

Connector: 8' Connecting Ramp w/ Railing

Anchors: 2





Playset Size: 29' W x 22' D x 17' H Space Needed: 38' W x 30' D

Border Needed: 136'

Recommended Amount of Rubber Mulch: 4 Tons

Towers: 5' x 9', Jungle Bar Deck Heights: 5', 7', 9'

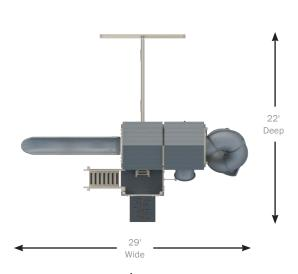
Access: Staircase, 3' x 5' Rock Wall w/ Rope **Roofs:** (1) 5' x 5' Poly, (1) 5' x 5' Poly (1' Higher) Slides: 14' Avalanche, 9' Turbo Twister

Swing Beam: 3 Position Single High

Swings: (2) Belt Swings High Beam, Trapeze w/ Rings High Beam Fun Items: Waterslide Adapter, 5' Fire Pole, Binoculars, Spotlight, 5' x 5' Clubhouse Decking, (4) Clubhouse Walls,

Tic-Tac-Toe, Bubble Tunnel

Anchors: 2





Playset Size: 42' w x 23' D x 14' H Space Needed: 50' W x 32' D

Border Needed: 164'

Recommended Amount of Rubber Mulch: 6 Tons

Towers: (2) 5' x 9' Deck Heights: 5', 7'

Access: Staircase, 5' Access Ladder w/ Railing,

3' x 7' Rock Wall w/ Rope

Roofs: (2) 5' x 5' Poly

Slides: 10' Avalanche, 14' Avalanche, 7' Turbo Twister w/ Clear Section

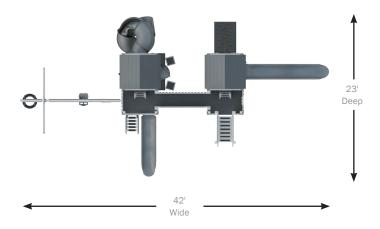
Swing Beam: 4 Position Single

Swings: Belt Swing, Baby Swing, Trapeze w/ Rings, 4-Rope Tire Swing

Fun Items: Binoculars, Telescope, Ship's Wheel, 2' x 5' Lemonade Stand w/ (2) Stools, Castle Wall, Bubble Tunnel,

Tic-Tac-Toe, 5' x 5' Picnic Table

Anchors: 2





Playset Size: 34' W x 21' D x 13' H Space Needed: 42' W x 30' D

Border Needed: 144'

Recommended Amount of Rubber Mulch: 4 Tons

Towers: 7.5' x 7.5', 5' x 5'

Deck Heights: 5', 7' Tower Landing

Access: (2) 5' Access Ladder w/ Railings, (2) Tower Mounting Ladders, 3' x 5' Bear Paw Climber w/ Rope, 5' x 5' Vertical Rock Wall,

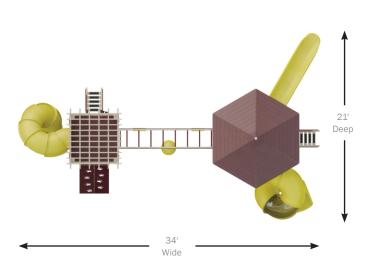
5' x 5' Vertical Cargo Net

Roofs: Hexagon, 5' x 5' Pergola

Slides: 10' Avalanche, 5' Turbo Twister, 7' Turbo Twister w/ Clear Section

Swing Beam: 3 Position Arched Beam

Swings: (2) Belt Swings, Buoy Ball, 3-Rope Tire Swing Fun Items: Steering Wheel, Binoculars, Telescope



OBSTACLE COURSE



DETAILS

Playset Size: 28' W x 22' D x 11' H Space Needed: 36' W x 30' D

Border Needed: 132'

Recommended Amount of Rubber Mulch: 4 Tons

Towers: 5' x 5', 5' x 9' Deck Heights: 5', 7'

Access: 5' Access Ladder w/ Railings, (2) Tower Mounting Ladders, 5' x 5' Vertical Cargo Net, 3' x 7' Rock Wall w/ Rope,

4' x 5' Cargo Net

Slide: 10' Waterfall

Swing Beams: 3 Position Arched Beam, NOC Climber w/ V-Climber,

and Salmon Ladder

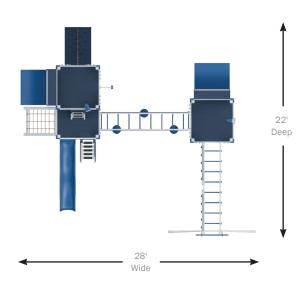
Swings: (3) Cyclone Disc

Fun Items: 7' Fire Pole. 10' Warp Wall, 8' Warp Wall,

Megaphone, Spotlight, 5' x 5' Clubhouse Decking,

2 Hand Bars

Anchors: 2





Playset Size: 31' W x 25' D x 16' H Space Needed: 40' W x 34' D

Border Needed: 148'

Recommended Amount of Rubber Mulch: 5 Tons Towers: 5' x 5' MC, Mega 7' Deck for MC, Jungle Bar

Deck Heights: 5', 7', 9'

Access: 5' MC Ladder w/ MC Handrail, Rock Wall for MC Leg, Cargo Net for MC Leg, 3' x 7' Rock Wall w/ Rope,

Tower Mounting Ladder **Roofs:** (3) 5' x 5' Poly

Slides: 10' Avalanche, 14' Avalanche, (2) 9' Turbo Twister

w/ Clear Sections

Swing Beam: 4 Position Climber

Swings: (2) Belt Swings, Buoy Ball, Surf Swing, 3-Rope Tire Swing,

Hammock Swing

Fun Items: Spotlight, Telescope, Binoculars, Bubble Tunnel

Anchors: 2

Deep



Playset Size: 51' W x 40' D x 17' H Space Needed: 60' W x 48' D

Border Needed: 216'

Recommended Amount of Rubber Mulch: 10 Tons Towers: 5' x 5' MC, Mega 7' Deck for MC, (2) 5' x 9', Jungle Bar

Deck Heights: 5', 7', 9'

Access: 5' MC Ladder w/ MC Handrail, Rock Wall for MC Leg, Cargo Net for MC Leg, 3' x 7' Rock Wall w/ Rope, Staircase,

4' x 5' Cargo Net, 12' Ramp w/ Railings

Roofs: (3) 5' x 5' Poly, (2) 5' x 5' Pergola

Slides: 10' Avalanche, 14' Avalanche, 9' Turbo Twister, 7' Turbo Twister

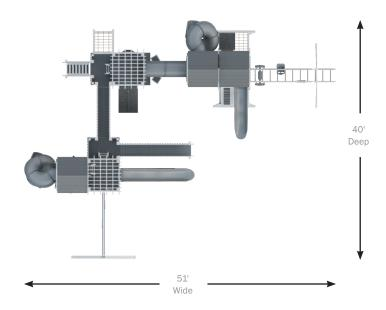
Swing Beams: 3 Position Single High, 4 Position Climber

Swings: (2) Belt Swings High Beam, Trapeze w/ Rings High Beam, Belt Swing, Trapeze w/ Rings, Baby Swing, Dual Rider, 3-Rope Tire Swing, Hammock Swing

Fun Items: Spotlight, Ship's Wheel, Telescope, Binoculars, Bubble Panel, Steering Wheel, 2' x 5' Lemonade Stand w/ (2) Stools, 5' x 5' Clubhouse Decking, (4) Clubhouse Walls

Connectors: 6'-6" Tower Tunnel, 9'-9" Bridge w/ Railings

Anchors: 4





Playset Size: 36' W x 29' D x 16' H Space Needed: 44' W x 38' D Border Needed: 164'

Recommended Amount of Rubber Mulch: 6 Tons

Towers: 8' x 19' Ark, 5' x 9'. Transfer Station

(Includes 3' Tower)

Deck Heights: 3', 5', 7'

Access: (2) ADA Platform First Step, 3' x 7' Rock Wall w/ Rope,

12' Ramp w/ Railings

Roof: 5' x 9' Double Poly

Slides: 3' Tunnel Express, 7' Turbo Twister w/ Clear Sections,

7' Sidewinder w/ Clear Sections

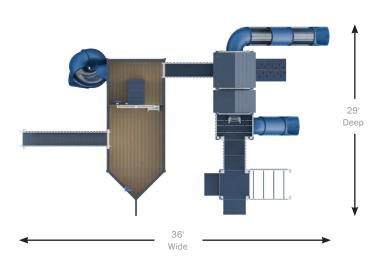
Climber: Monkey Bar 6'

Fun Items: Binoculars, Spotlight, Megaphone, Fire Truck Activity

Panel, Ship's Wheel, 6 Hand Bars

Connector: 6'-6" Bridge w/ Railing

Anchors: 2





COMMERCIAL



AGES 2-5



Tiny Island page 68



Tiny Fun Quest page 69

AGES 5-12



Junior Cruiser page 74



Junior Dreamweaver page 75

AGES 2-12



Mighty Escape page 80



Mighty Journey page 81





Tiny Town page 70

Tiny Wonderland page 71



Junior Race Duo page 76



Junior Power Play page 77



Mighty Expedition page 82



Mighty Adventure

TAKE A LOOK INSIDE

ENVIRONMENTALLY FRIENDLY PLAYGROUNDS

Being good environmental stewards is something that Swing Kingdom commits to wholeheartedly, which is why we consider it our responsibility to take care of the world around us. Wherever possible, we use high-quality, recycled materials as part of our manufacturing process to produce environmentally friendly playgrounds.

RECYCLED PLASTIC MATERIALS

Our unique approach utilizes recycled plastic milk jugs for deck boards on our playground equipment. This helps the environment by reducing the need for new wasteful plastics to be produced. How can plastic containers be used to create vital structural components for playgrounds?

Step 1: Milk jugs are cleaned, flattened, and placed into shredding machines that chip the plastic into small pieces.

Step 2: A heating process is used to bond together the plastic material and a coloring agent, adding color without using paint.

Step 3: A machine is used for making recycled poly for playground equipment. This machine ejects the recycled plastic into various sizes, which are then cut to length.

Did you know that recycling your plastic milk jugs helps immensely? A larger playground can use more than 70,000 milk jugs. Therefore, your recycling efforts, great or small, contribute to the creation of sustainable materials.

Playgrounds that are made of recycled plastic do not rust, peel, or produce splinters. Not only that, but the use of recycled materials saves landfill space, so it's a win-win situation for everyone.

SUSTAINABILITY OF WOOD COMPONENTS

Swing Kingdom's play structures are made of, pressure-treated natural select, outdoor wood that is encased in vinyl to provide a durable, low-maintenance structure for commercial use.

Pressure Treated Wood also has environmental benefits:

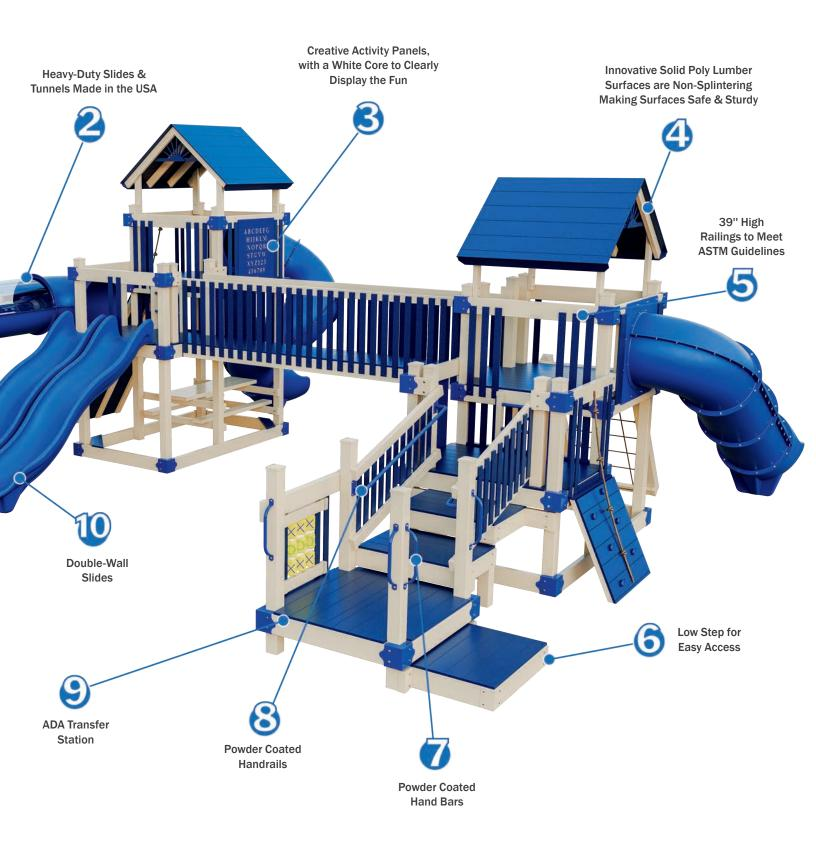
- The treatment extends the service life of the wood, which significantly reduces the demands on forests.
- · When used as recommended, Pressure Treated Wood is harmless to people, plants, and animals.

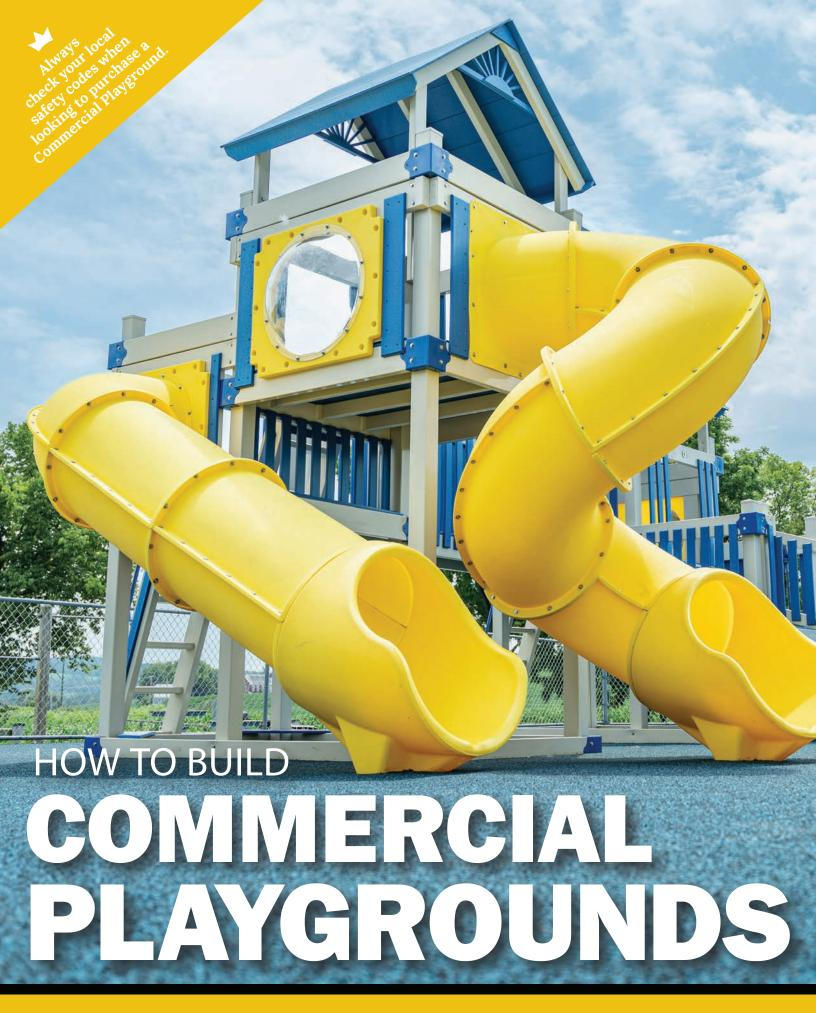
WE'RE SER



Heavy-Duty Powder Coated Stainless Steel Corner Braces

IOUS ABOUT COMMERCIAL!





TOP 3 THINGS TO CONSIDER WHEN PURCHASING A PLAYGROUND

What should you keep in mind when planning the right playground for your community or organization?

Purchasing a commercial playground is a big investment. The members of your community, school, or church have dedicated their time and resources to raise funds necessary for such a large purchase. In return, you want to make sure the playground you choose is a quality product that is built to last, while serving the needs of all your members, young and old. Here are several tips that you should consider when choosing a commercial playground that is the focal point of a fun, outdoor play area.

Playground Tip #1



OPPORTUNITY FOR ALL **AGES & ABILITIES**

Playground components offer ways for young children to become more steady on their feet while they practice balance and motor skills, and for older children to build strength, flexibility, and endurance. It's important that your commercial playground is built with activities and accessories that are appropriate for all age groups.

We can work with you to create a custom commercial playground that is compliant with the Americans with Disabilities Act (ADA) and accessible for children who are living with disabilities. Included in the accessibility guidelines are the need for ground-level play components, as well as accessible routes to each type of component. You can read more in the Accessibility Guideline for Play Areas document, created by the United States Access Board.

Playground Tip #2:

SAFETY STANDARDS

When you're plotting out the location for the new playground on your organization's property, pay special attention to what is referred to as the use zone. You see dimensions that show a playground as 31' by 22' and think, "Yes, we've got space for that!" But a quality, reputable playground manufacturer or dealer will also provide requirements for use zones. This extra square

footage is a necessary safety precaution to ensure that children on swings don't collide with a tree or that children winding down the slide aren't carried by their momentum into a surrounding fence. It also provides a wide space for children to walk around the play structure without getting kicked or injured by those using the equipment.

It is recommended that your play area is set upon a shock-absorbing surface, such as rubber mulch, artificial playground turf, or Poured-in-Place (PIP) Rubber. This will lessen the impact if a child falls onto the surface. For additional information on purchasing a playground that will keep the children in your community safe from injuries, call our knowledgeable team.

Playground Tip #3:



MAINTENANCE

When choosing a commercial playground, you'll have options that are constructed of vinyl, wood, or metal. They all have advantages and differences. For example, metal playgrounds are the most expensive option and wooden playgrounds offer a natural look. If your priority is ensuring that your playground remains durable and attractive for years, vinyl is a better choice. Metal playgrounds can be victim to rusting and chipped paint. Wooden playgrounds will need to be stained or painted periodically, as well as sanded down if excessive splintering occurs. With vinyl construction, your playground will maintain it's attractiveness with a quick power washing each year. Less time for maintenance means more time for fun!

ENCOURAGE OUTSIDE PLAY

The importance of spending time outdoors and being physically active is more important for our children than it has ever been. The #1 health concern that parents have for their children today is childhood obesity. According to the American Heart Association, one in three children are overweight or obese, a statistic that has tripled since 1971. A contributor to obesity and one of the main reasons that children spend less time on physical activity is the rapidly growing trend of "screen time". Young children can spend as much as 5-7 hours a day watching TV, playing video games, using the Internet, or smart phones. Of course, being physically active is important for building strong, healthy bodies, but there are other physical and mental benefits to playing outside regularly that you may not realize.

MENTAL BENEFITS OF PLAYING OUTSIDE

- Open spaces help children to recharge and release pent-up energy after long periods of learning, making for better academic progress.
- Inattentiveness or hyperactivity can be greatly reduced, keeping children alert.
- · When children are exposed to green spaces, stress levels fall and good moods increase.
- · Playing outside enhances social interaction and helps children develop relationships.

PHYSICAL BENEFITS OF PLAYING OUTSIDE

· Helps in developing large and small motor skills.

Large: Running, jumping, and throwing Small: Hand-eye coordination, grasping, and holding objects

- · Promotes the building of cardiovascular endurance.
- · Breathing fresh air can help slow the spread of infections. This is especially important during the cold and flu season.
- Outdoor light helps to set your internal clock, which leads to better sleep at night.
- · Spending time outside can improve distance vision and lowers chances of being nearsighted.
- Increasing exposure to sunlight and vitamin D, can help prevent bone issues, heart disease, and diabetes.

ADA ACCESSIBLE OUTSIDE PLAY

According to ADA, an accessible playground is one that offers a range of play experiences to children of varying abilities. There must be:

- An accessible path from the building or parking lot to the edge of the play area.
- An accessible path from the edge of the play area to the play equipment.
- Surfacing that complies with ASTM 1951 (Determination of Accessibility of Surface Systems Under and Around Playground Equipment).

Once a child is in the play area, they must be able to access the play equipment by either moving out of their mobility device onto the playground structure (such as a transfer station) or by direct play structure access in their mobility device (such as a ramp).





WE TAKE PLAYSETS SERIOUSLY CPSI & ASTM

Playgrounds are the perfect place for children to explore and let their imaginations run wild. Feeling the fresh breeze as they swing or slide through the air is truly euphoric. One thing that can ruin their fun is an unexpected bump or fall serious enough for a hospital visit. Unfortunately, these types of trips occur more often than they should. Each year, thousands of children are admitted to the emergency room for injuries that happened on playground equipment. Preventing playground injuries is easier than you may think. We keep childrens safety in mind when making playsets. By following ASTM guidelines and having a CPSI on staff, it helps us keep safety at the forefront.

WHAT IS A CPSI?

We have a certified playground safety inspector on staff. Certification is an act of professionalism. By seeking certification, you join the thousands of people who are committed to fostering the highest standards of ethical and professional practice in the delivery of park and recreation programs and services.

CPSI stands for "Certified Playground Safety Inspector." This certification is offered by the National Recreation and Park Association in coordination with the National Certification Board. All international venues are through the International Playground Safety Institute, LLC on behalf of the NRPA. CPSIs are certified to inspect playgrounds for safety issues and to ensure inspected playgrounds meet current national industry standards developed by the American Society for Testing and Materials (ASTM) and Consumer Product Safety Commission (CPSC).

PUBLIC USE PLAY EQUIPMENT FOR CHILDREN OF AGES 2-12 YEARS

Our Commercial Playgrounds adhere to the requirements of ASTM F1487-21 Playground Standards. In order to ensure the safety and well being of all children who play on commercial playgrounds it is important to follow these guidelines as we do. These standards help to create a safe usable space for all children. Below is a summary of the standard required to meet ASTM guidelines.

ASTM F1487-21 Standard Consumer Safety Performance Specification for Playground Equipment for Public Use

This consumer safety performance specification provides safety and performance standards for various types of public playground equipment. Its purpose is to reduce life-threatening and debilitating injuries. The range of users encompassed by this consumer safety performance specification is the 5th percentile 2-year-old through the 95th percentile 12-year-old.

Home playground equipment, toys, amusement rides, sports equipment, fitness equipment intended for users over the age of 12, public use play equipment for children 6 to 24 months, and soft contained play equipment are not included in this

Products or materials (site furnishings) that are installed outside the equipment use zone, such as benches, tables, independent shade structures, and borders used to contain protective surfacing, are not considered playground equipment and are not included in this specification.

This specification does not address accessibility, except as it pertains to safety issues not covered in the DOJ 2010 Standard for Accessible Design.

Questions? Contact us today for help with your commercial playground project.

PLAYGROUND SURFACING **MATERIALS MEET ASTM STANDARDS**

Our Playground Surfacing Materials adhere to the requirements of ASTM F1292-22 Playground Standards. Our surfacing passes the required tests to ensure all safety standards are met for your commercial play area. Below is a summary of the standard required to meet ASTM guidelines.

ASTM F1292-22 Standard Specification for Impact Attenuation of Surfacing Materials Within the Use Zone of Playground Equipment

This specification establishes minimum performance requirements for the impact attenuation of playground surfacing materials installed within the use zone of playground equipment. This is specific to surfacing used described in Specifications F1148, F1487, F1918, F1951, and F2075,

This specification establishes an impact attenuation performance criterion for playground surfacing materials; expressed as a critical fall height.

This specification establishes procedures for determining the critical fall height of playground surfacing materials under laboratory conditions. The laboratory test is mandatory for surfaces to conform to the requirements of this specification. The laboratory test required by this specification addresses the performance of dry surfacing materials.

The critical fall height of a playground surfacing material determined under laboratory conditions does not account for important factors that have the potential to influence the actual performance of installed surfacing materials. Factors that are known to affect surfacing material performance include but are not limited to aging, moisture, maintenance, exposure to temperature extremes (for example, freezing), exposure to ultraviolet light, contamination with other materials, compaction, loss of thickness, shrinkage, submersion in water, and so forth.

This specification also establishes a procedure for testing installed playground surfaces in order to determine whether an installed playground surface meets the specified performance criterion.



PLAYGROUND SAFETY SURFACING



RUBBER MULCH

Swing Kingdom rubber mulch is a uniquely processed rubber product designed specifically to protect children from falls on playgrounds. Rubber mulch surfaces have been proven to significantly decrease the incidence of fall-related playground injuries. Swing Kingdom rubber mulch requires minimal maintenance, dries quickly after rain, and will not freeze, compact, or decompose, making it the most cost-effective playground surface available. Swing Kingdom rubber mulch meets the latest CPSC safety guidelines, ASTM F-1951, and ASTM F-1292. Swing Kingdom rubber mulch is safe, fun and economical, and is so well manufactured that it's guaranteed to last a lifetime!



ARTIFICIAL PLAYGROUND TURF

Our playground turf is designed from the ground up for safety. It's fully certified by the International Play Equipment Manufacturer's Association (IPEMA). Combined with foam padding underlayment and infill, our system is the safest turf play surface available. Our high quality turf meets the required standards of ASTM.



POURED-IN-PLACE RUBBER

Poured-in-Place rubber surfacing by Swing Kingdom combines high tech polymer resins with rubber to create a resilient, non-skid surface that is virtually indestructible. Swing Kingdom rubber surfacing is professionally installed over your new or existing surface. This form of surfacing is available in many different colors to provide a safe, appealing look and feel.

For More Info About Surfacing See Pages 96 & 97



Playgrounds for children ages 2 to 5 have a main focus of ground play. They have short towers and lots of activities young kids will love exploring. Our tiny collection of commercial playsets are designed just for them.

COMMERCIA





Playset Size: 16' W x 13' D x 6' H Space Needed: 28' W x 26' D

Border Needed: 108'

Recommended Amount of Rubber Mulch: 5 Tons Towers: 8' x 8' Spiral w/ (4) Metal "U" Bracket Upgrades

Deck Height: 3'

Access: ADA Platform First Step

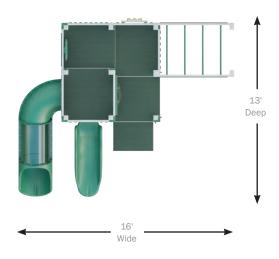
Slides: 6' Avalanche, 3' Sidewinder w/ Clear Section

Climber: ADA Monkey Bar 6'

Fun Items: Ship's Wheel, Bubble Panel, Tic Tac Toe

Safety Options: (3) Hand Bars, Playground Safety Signs, Safety Labels

Anchors: 4





Playset Size: 23' W x 15' D x 10' H Space Needed: 36' W x 28' D

Border Needed: 128'

Recommended Amount of Rubber Mulch: 7 Tons Towers: (2) 5' x 5' w/ (5) Metal "U" Bracket Upgrades

Deck Height: 3

Access: ADA Transfer Station, ADA Platform First Step,

3' x 5' Rock Wall w/ Rope

Roofs: (2) 5' x 5' Lean-To

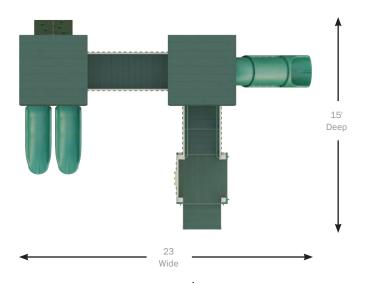
Slides: (2) 6' Avalanche, 3' Tunnel Express

Fun Items: ABC/Sign Language Panel, Fire Truck Panel, Tic Tac Toe

Connector: 6'-6" Bridge w/ Railings

Safety Options: (4) Hand Bars, Playground Safety Signs, Safety Labels

Anchors: 6





Playset Size: 38' W x 25' D x 14' H Space Needed: 50' W x 38' D

Border Needed: 176'

Recommended Amount of Rubber Mulch: 13 Tons Towers: (2) 5' x 5', 5' x 9' w/ (7) Metal "U" Bracket Upgrades,

(1) 39" Commercial Height Railing

Deck Heights: 3', 5'

Access: ADA Transfer Station, 3' Rung Ladder, 3' x 3' Rock Wall

w/ Rope, 3' x 5' Rock Wall w/ Rope

Roofs: (3) 5' x 5' Pyramid w/ 1' Post Extensions

Slides: 3' Sidewinder, 10' Avalanche, (2) 6' Avalanche,

3' Tunnel Express

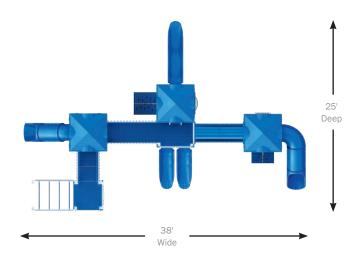
Climber: ADA Monkey Bar 6' Fun Items: Bubble Panel, Fire Truck Panel, Tic Tac Toe

Connectors: 6'-6" Tower Tunnel w/ (2) Clear Sections,

6'-6" 3' wide Bridge w/ Railings

Safety Options: (4) Hand Bars, Playground Safety Signs, Safety Labels

Anchors: 8





Playset Size: 37' W x 37' D x 12' H Space Needed: 50' W x 50' D

Border Needed: 200'

Recommended Amount of Rubber Mulch: 17 Tons Towers: (5) 5' x 5' w/ (8) Metal "U" Bracket Upgrades,

(1) 39" Commercial Height Railing

Deck Heights: 3', 5'

Access: (2) 3' Staircase, 3' x 3' Rock Wall w/ Rope, 3' x 5' Rock Wall w/ Rope, ADA Transfer Station, ADA Platform First Step

Roofs: (4) Poly Roof, 1 Roof has 1' Post Extensions

Slides: (2) 6' Avalanche, (2) 10' Avalanche, (2) 3' Sidewinders (1) with

a Clear Section

Climber: ADA Monkey Bar 6'

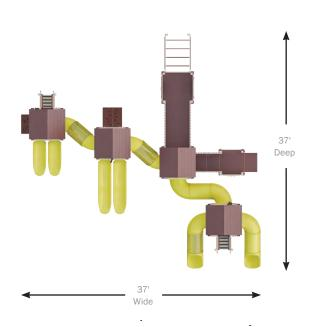
Fun Items: Telescope, Fire Truck Panel, Clock Panel, (2) Tic Tac Toe,

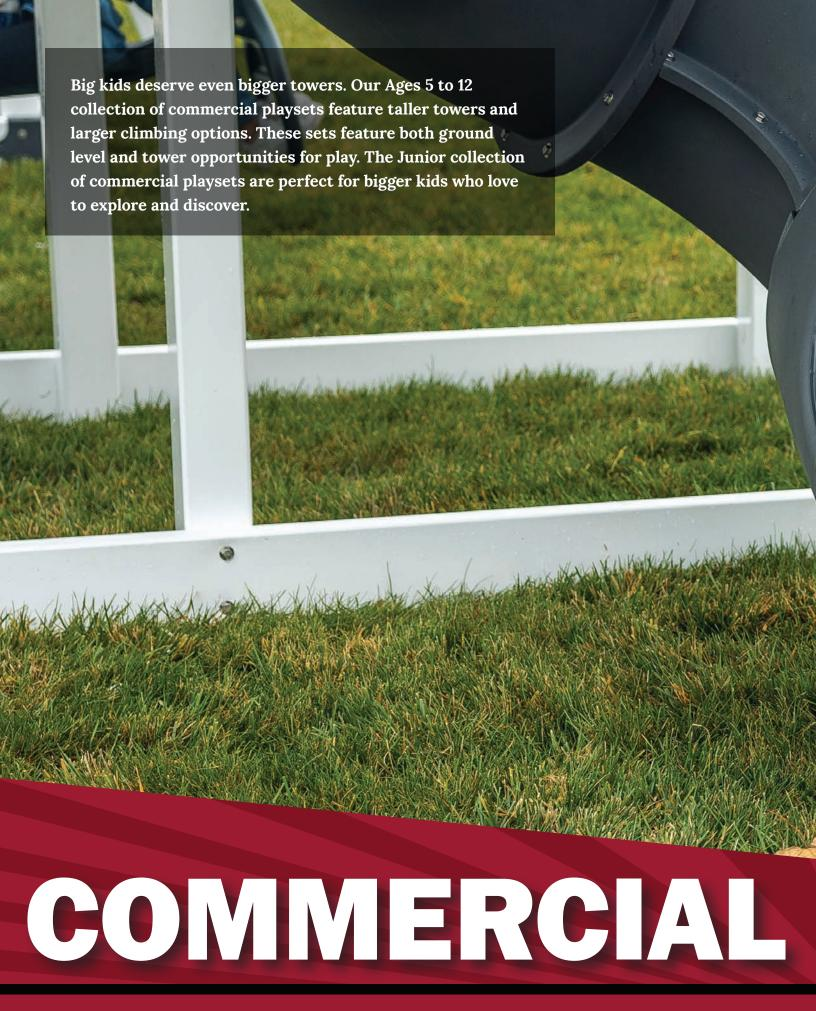
Binoculars, 5' x 5' Picnic Table

Connectors: (2) Slope Tower Tunnel w/ 1 Clear Section each, 6'-6" Bridge with Railing 36" wide, S-Tunnel

Safety Options: (6) Hand Bars, Playground Safety Signs, Safety Labels

Anchors: 14









Playset Size: 24' W x 27' D x 14' H Space Needed: 38' W x 42' D

Border Needed: 160'

Recommended Amount of Rubber Mulch: 11 Tons Towers: 5' x 5', 5' x 9' w/ (6) Metal "U" Bracket Upgrades,

(2) 39" Commercial Height Railing

Deck Heights: 3', 5', 7'

Access: ADA Transfer Station, ADA Platform First Step, 5' Tower Mounting Ladder, 3' x 7' Rock Wall w/ Rope,

5' x 7' Vertical Cargo Net

Roof: 5' x 5' Pyramid

Slides: 7' Turbo Twister w/ Support Post, 10' Avalanche,

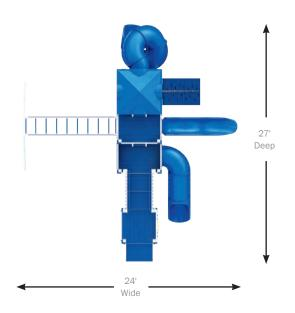
3' Sidewinder

Swing Beam: 3 Position Climber 8' High

Fun Items: ABC/Sign Language Panel, Tic Tac Toe

Safety Options: (6) Hand Bars, Playground Safety Signs, Safety Labels

Anchors: 6





Playset Size: 30' W x 27' D x 14' H Space Needed: 44' W x 42' D

Border Needed: 172'

Recommended Amount of Rubber Mulch: 13 Tons Towers: (2) 5' x 9' w/ (7) Metal "U" Bracket Upgrades,

(3) 39" Commercial Height Railing

Deck Heights: 3', 5', 7'

Access: ADA Platform first step, ADA Transfer Station,

5' Tower Mounting Ladder, Staircase,

3' x 7' Rock Wall w/ Rope

Roofs: (2) Poly Roof

Slides: 3' Tunnel Express, 10' Avalanche, 7' Turbo Twister

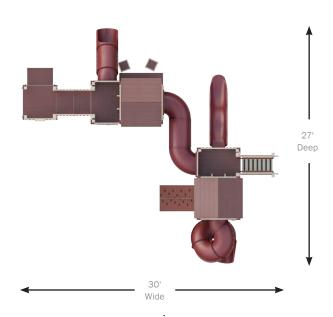
w/ Support Post

Fun Items: (2) Tic Tac Toe, Clock Panel, ABC/Sign Language Panel, 5' x 5' Picnic Table, 2' x 5' Lemonade Stand w/ (2) Stools

Connector: S-Tunnel

Safety Options: (4) Hand Bars, Playground Safety Signs, Safety Labels

Anchors: 6





Playset Size: 33' W x 25' D x 13' H Space Needed: 48' W x 40' D

Border Needed: 176'

Recommended Amount of Rubber Mulch: 13 Tons

Towers: (2) 5' x 9', 5' x 5' w/ (8) Metal "U" Bracket Upgrades,

(5) 39" Commercial Height

Deck Heights: 3', 5', 7'

Access: (2) ADA Platform First Step, ADA Transfer Station,

3' x 7' Rock Wall w/ Rope, 5' Staircase

Roofs: (2) Double Lean-To

Slides: 7' Turbo Twister w/ Support Post, (2) 10' Avalanche,

14' Avalanche, 3' Tunnel Express

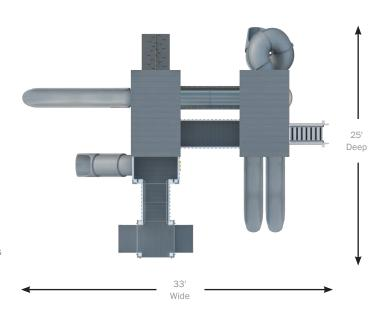
Fun Items: Fire Truck Panel, Tic Tac Toe, Bubble Panel

Connectors: 6'-6" Tower Tunnel w/ (2) Clear Sections,

6'-6" Bridge with Railing 36" Wide

Safety Options: (6) Hand Bars, Playground Safety Signs, Safety Labels

Anchors: 6





Playset Size: 45' W x 25' D x 14' H Space Needed: 60' W x 40' D

Border Needed: 200'

Recommended Amount of Rubber Mulch: 16 Tons

Towers: (2) 5' x 9', 7.5' x 7.5' w/ (8) Metal "U" Bracket Upgrades,

(5) 39" Commercial Height Railing

Deck Heights: 3', 5', 7'

Access: ADA Platform First Step, ADA Transfer Station, 3' x 3' Rock Wall

w/ Rope, 4' x 5' Commercial Cargo Net, 3' x 7' Rock Wall w/ Rope,

5' Staircase, 5' x 5' Vertical Rock Wall

Roofs: Hexagon, (2) Poly Roof

Slides: 5' Sidewinder, (2) 10' Avalanche, 7' Turbo Twister

w/ Support Post, 5' Angled Slide

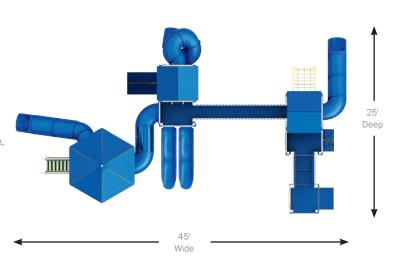
Fun Items: Bubble Panel, 5' x 5' Picnic Table, ABC/Sign Language

Panel, Clock Panel, Tic Tac Toe

Connectors: 9'-9" Bridge with Railings, S-Tunnel w/ Clear Section

Safety Options: (6) Hand Bars, Playground Safety Signs, Safety Labels

Anchors: 8









Playset Size: 39' W x 37' D x 13' H Space Needed: 54' W x 52' D

Border Needed: 212'

Recommended Amount of Rubber Mulch: 19 Tons Towers: (3) 5' x 9' w/ (12) Metal "U" Brackets Upgrades,

(5) 39" Commercial Height Railing

Deck Heights: 3', 5', 7'

Access: (2) ADA Platform First Step, (2) ADA Transfer Station, 3' x 7' Rock Wall w/ Rope, 3' x 5' Rock Wall w/ Rope

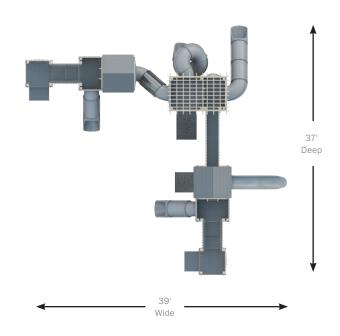
Roofs: (2) 5' x 5' Poly, (2) Pergola

Slides: (2) 3' Tunnel Express, 10' Avalanche, 7' Turbo Twister w/ Support Post, 5' Sidewinder

Fun Items: (2) Tic Tac Toe, ABC/Sign Language Panel, 5' x 5' Picnic Table

Connectors: Slope Tunnel w/ Clear Section, 8' Bridge w/ Railings Safety Options: (8) Hand Bars, Playground Safety Signs, Safety Labels

Anchors: 10





Playset Size: 55' W x 36' D x 15' H Space Needed: 70' W x 50' D

Border Needed: 240'

Recommended Amount of Rubber Mulch: 24 Tons Towers: (4) 7.5' x 7.5' w/ (5) Metal "U" Bracket Upgrades,

(4) 39" Commercial Height Railing

Deck Heights: 1', 2', 3', 5', 7'

Access: (5) 16' Ramps, 5' Staircase, 3' x 3' Rock Wall w/ Rope, 3' x 5' Rock Wall w/ Rope, 3' x 7' Rock Wall w/ Rope

Roofs: (4) Hexagon

Slides: 7' Turbo Twister w/ Support Post, 5' Turbo Twister, 10' Avalanche, 3' Tunnel Express, 14' Avalanche,

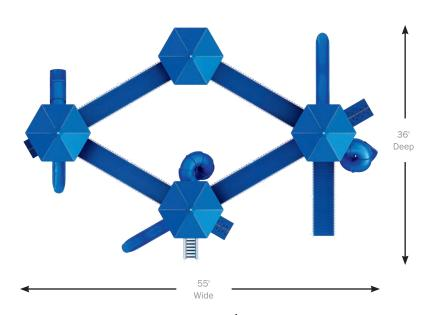
6' Avalanche

Fun Items: (2) Bubble Panel, Tic Tac Toe, Fire Truck Panel,

Marble Wheel, Maze Panel

Safety Options: Playground Safety Signs, Safety Labels

Anchors: 10





Playset Size: 56' W x 43' D x 16' H Space Needed: 72' W x 60' D

Border Needed: 264'

Recommended Amount of Rubber Mulch: 29 Tons

Towers: (4) 5' x 9', 5' x 5', (2) Jungle Bar w/ (17) Metal "U" Bracket

Upgrades, (11) 39" Commercial Height Railing

Deck Heights: 3', 5', 7', 9'

Access: (2) ADA Platform First Step, (2) ADA Transfer Station,

(2) 3' x 5' Rock Wall w/ Rope, 3' x 7' Rock Wall w/ Rope,

(2) 5' Tower Mounting Ladder

Roofs: (7) Pyramid

Slides: (2) 9' Turbo Twister w/ Support Posts, (2) 14' Avalanche,

(2) 10' Avalanche, 7' Tunnel Express

Swing Beam: (2) ADA Monkey Bar 6'

Fun Items: (2) ABC/Sign Language Panel, (4) Bubble Panel

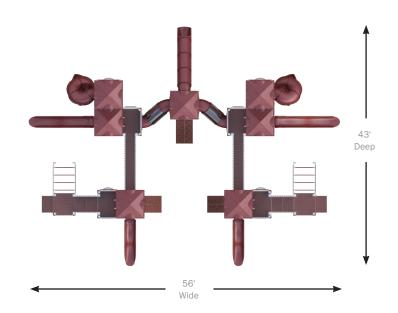
Connectors: (2) 9'-9" Bridge w/ Railing, (2) Slope Tunnel

w/ 1 Clear Section each

Safety Options: (12) Hand Bars, Playground Safety Signs,

Safety Labels

Anchors: 14





Playset Size: 106' W x 80' D x 18' H Space Needed: 122' W x 96' D

Border Needed: 436'

Recommended Amount of Rubber Mulch: 78 Tons

Towers: (3) 7.5' x 7.5', (4) 5' x 9', (5) 5' x 5', (2) Jungle Bar

w/ (27) Metal "U" Bracket Upgrades, (21) 39" Commercial

Height Railing

Deck Heights: 3', 5', 7', 9'

Access: (4) ADA Platform First Step, (4) ADA Transfer Station, (2) 5' Staircase, (2) 4' x 5' Commercial Cargo Net, 5' Bear Paw Climber, 5' Tower Mounting Ladder

Roofs: (3) Hexagon, (12) Poly Roof

Slides: (2) 9' Turbo Twister w/ Support Post, (2) 6' Avalanche, 7' Sidewinder w/ Support Post, (2) 14' Avalanche, (2) 7' Turbo Twister w/ Support Post, 3' Tunnel Express, 3' Sidewinder, 10' Avalanche, 5' Angle w/ (2) Clear Sections

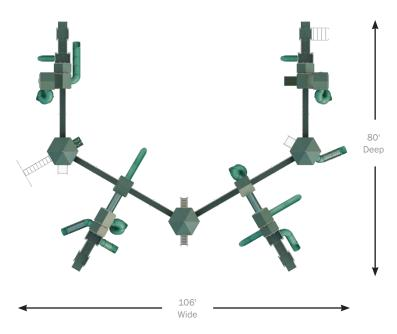
Swing Beams: 2 Position Monkey Bar 8', ADA Monkey Bar 6'

Fun Items: (2) Tic Tac Toe, (2) ABC/Sign Language Panel, Clock Panel, (2) Fire Truck Panel, (2) Bubble Panel

Connectors: (6) 16' Bridge w/ Railings, (2) 6'-6" Tower Tunnel w/ (2) Clear Sections Each

Safety Options: (12) Hand Bars, Playground Safety Signs, Safety Labels

Anchors: 20



3D DESIGN CENTER

When it comes to a Swing Kingdom playset, there is nothing "cookiecutter" about it. Every one of our vinyl playsets can be customized. Simply pick one of our playset designs and customize it to fit

Help design your family's unique playset. It's fast and easy. Simply follow the steps below to begin customizing your next big adventure. Click on the balloons to add and remove play features.



5 EASY STEPS



Visit the Design Center on our website to start building.



Use the balloons to add, remove or change products, and customize your ultimate playset.



Save your design and request a quote from our knowledgeable team.



Order your dream playset today.



Start PLAYING!

COLOR OPTIONS

STANDARD





Almond & Green



Almond & Blue



Almond & Gray





















& Red

Ash Wood Grain

& Red

Ash Wood Grain & Green

Ash Wood Grain

Ash Wood Grain & Blue & Gray

TOWER OPTIONS



Basecamp 22



Basecamp 35



Basecamp 44



Basecamp 55



Super 48



Super 59



Super 59 w/ Jungle Bar



Basecamp 77



Climber 35



Climber 55



Mega Climber 55



Mega Climber 55 Deluxe

PLAYHOUSE OPTIONS



Kingdom Lodge* 6' x 9' Stand Alone w/ Porch or 6' x 9' Tower w/ Porch



Kingdom Lodge Deluxe* 9' x 9' Tower w/ 2 Porches or 9' x 9' Stand Alone w/ 2 Porches



Alpine* 6' x 12'



8' x 19' (Standard Base Color Tan)



Poly Color Options





6' x 8' Cabin Tower



8' x 9' Cabin Deluxe Tower w/ (2) 3' x 8' Porches



8' x 8' Cottage w/ 4' x 8' Porch

VINYL SIDING COLORS



White



Almond * Colors May Vary



Chestnut **Wood Grain**

SHINGLE COLORS



Weatherwood



Black



Blue



Tan

ACCESS OPTIONS & CONNECTORS



Tower Mounting Ladder



5' or 7' Access Ladder w/ Access Railing & Non-Skid Strips



12' Ramp w/ Rope (Also Available w/ Railings)



Staircase w/ Railing



Bridge with Rails 6'-6", 8', 9'-9'



Bridge with Rope 6'-6", 8', 9'-9"




Tower Tunnel 6'-6" or 9'-9"



"S" Tower Tunnel

ROOF STYLES



CLIMBER OPTIONS



SWING BEAM OPTIONS



2 Position Single Beam 8' Long (Also Available in Single High Beam)



3 Position Single Beam 10' - 6" Long (Also Available in Single High Beam)



4 Position Single Beam 14' Long (Also Available in Single High Beam)



2 Position Climber Beam 8' Long



3 Position Climber Beam 10'- 6" Long



4 Position Climber Beam 14' Long



3 Position Arched Beam 14' Long (Must Attach Between Two Towers)



32" x 36" Lookout (Add to Any Climber Beam)



2 Position Cross Beam (Only Available on a 5' x 5' Tower)


SLIDES



All Slides Available In:

SWINGS





FUN ITEMS







Binoculars



Spotlight



Telescope



Steering Wheel



Ship's Wheel



Bubble Panel



Bubble Tunnel



Custom Name Plate



Custom Sign



Clubhouse Walls



(Must Have Lower Decking)



Tic-Tac-Toe







Lemonade Stand



(Includes 2 Stools)



Sandbox Cover





Water Cannon



Water Slide Adapter



Swing Beam Water Mister



Buzzer Beater Hoops

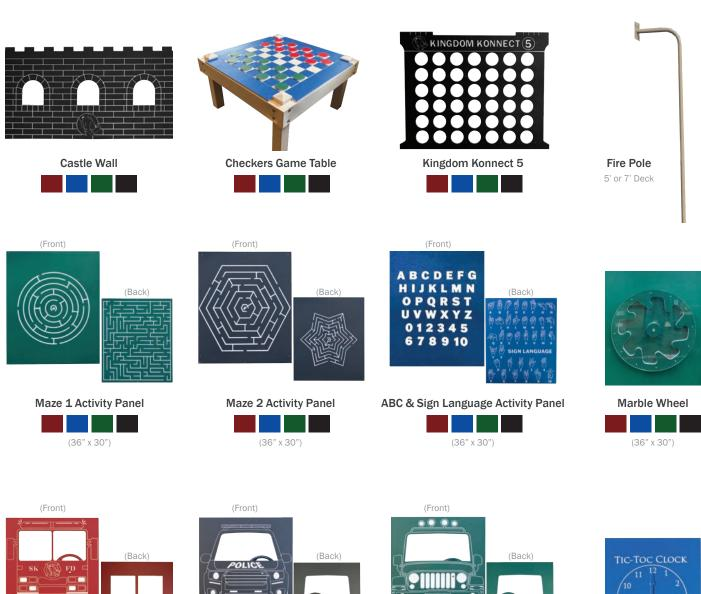






Fanny Pad 24" x 38"







(36" x 30")

(36" x 30")





COMMERCIAL ADD-ON ITEMS



ADA ACTIVITY CUBE

Ages: 2-12

The ADA Activity Cube is both interactive and environmental. Kids can interact with the panel on all sides. Perfect for an ADA addition to playgrounds with limited space available.

Overall Dimensions: 30" Wide x 31" Deep

Weight: 150 lbs. Top: Checkers Board

Sides: Sign Language, Clock, Square Maze, Hexagon Maze



WHEELCHAIR SWING

This ADA Wheelchair swing allows for a wheelchair bound child to experience the joy of swinging without leaving the comfort of their chair. This option can only be attached to a Commercial Metal Swing Frame.

Overall Dimensions: 12' Wide x 4' Deep x 8' High



METAL SWING FRAME

Ages: 2-12

Commercial Metal Swing Frames are recommended for all commercial playgrounds that want to have a swingset area. These frames are metal and are installed using concrete footers to eliminate swaying.

Choose from different colors, styles and lengths of commercial swing frames.



DREAM CENTER

Ages: 2-5

The Dream Center activity area is the perfect addition to any commercial playground. This ADA play center is full of ground level play options for children of all abilities.

Overall Dimensions: 10' Wide x 19' Deep x 4' High

Fun Items: 6'-6" Tower Tunnel, 2' x 5' Lemonade Stand with (2) Stools, Clock Panel, Bubble Panel



ADA TRANSFER STATION

Ages: 2-12

Our ADA transfer station can be added to most playsets. This allows access for wheelchair bound children to slide off their chair onto the platform and find their way to lots of fun. The metal powder coated hand bars and handrails make it easier for all to climb to new fun.



ADA WHEELCHAIR RAMP

Ages: 2-12

These ADA ramps are the perfect addition for playgrounds. These ramps make it easier for wheelchair bound children to transfer from surface to surface. ADA ramps can provide an accessible path from the edge of the playground to the play equipment. These ramps can also attach to our commercial grade borders.

Size: 60" Long x 42" Wide

FINISHING TOUCHES

SAFETY OPTIONS









Hand Bar MC Handrail

Access Railing

Lower Deck Railing

LANDSCAPE BORDERS



Standard Style Border (Brown) 4'L x 6"H



Commercial Border (Black) 4'4"L 8" or 12" High



Flexwall Border 4'L x 6"H Greystone | Sandstone | Cobblestone

RUBBER MULCH

1 ton of Rubber Mulch covers 300 square feet at 3" depth.



Swing Kingdom rubber mulch can provide extra shock absorption for when kids fall or stumble while at play. With proper installation and adequate depth, a rubber mulch surface will give up to 10 feet of critical fall height protection. It can cushion many mishaps and help your child avoid fractures, brain trauma, and other playground-related injuries.

Swing Kingdom rubber mulch has been proven time and again to be the best rubber playground mulch and protective surfacing.

Features/Benefits:

- · Unmatched shock absorbency
- · Significant reduction of playground injuries - creates safer playgrounds
- Non-toxic
- · Minimal maintenance
- · Will not attract insects or rodents
- · Stands up to extreme weather conditions
- · Exceptional longevity
- · Won't stain kids' clothing, skin, or hair
- · Cost-effective long-term option to other playground infills

- · Recommended by the Consumer Product Safety Commission to use as a playground surface
- · Up to 60% savings versus ordinary engineered wood fiber or wood mulch in playground application over time
- Requires up to 50% less material than wood mulch
- · Rubber mulch does not float. absorb water, or blow away
- · All our rubber mulch is are proudly made in the USA, and is GSA, ASTM, and IPEMA certified

ARTIFICIAL PLAYGROUND TURF



Features & Benefits:

- Drains quickly after rainfall for quicker return to play
- Natural look and feel provides visual appeal
- Low maintenance No watering or mowing
- Cooler surface temperature compared to other surfacing
- Does not hide dangerous foreign objects
- Does not get in the eyes, mouths or hair of children

- Does not scatter onto walkways and cause tripping or slipping hazards
- · Maintain a uniform impact resistance even in high traffic areas - Does not get displaced like loose fill surfacing options
- · Maintain effectiveness even in high humidity and cold temperature
- Does not support microbial growth Can even include an antimicrobial infill for an added level of protection against bacteria, mold and mildew

TURF CUSHION



Features & Benefits:

- Meets ASTM F1292 requirements for up to a 12' fall height
- Reduces allergic reactions caused by grass
- Dries quickly, allowing children to play immediately following rain
- · Consistent HIC safety ratings
- Eliminates constant maintenance of loose fill surfacing

FREE STANDING SWING SETS



Fan Back Lawn Swing Set 190" Wide x 48" Deep x 45" High



Free Standing Swing Frame 11' Wide x 9' Deep x 8' High

*Standard Color Options Available

WE WANT TO THANK YOU!

Thank you for choosing Swing Kingdom playsets to enhance your backyard and provide your children with the safest playset possible. We're sure you'll appreciate the value and convenience of a non-splintering, low maintenance playset that your children will enjoy for years. Our goal is to provide unmatched safety and comfort in an innovative playset design that encourages active play. Unlike wood, our vinyl playsets will remain smooth to the touch. The innovative poly decking is non-splintering, making it safe to play on day after day. The nontoxic, nonabsorbent vinyl material does not require the maintenance time and harsh chemical treatments that are necessary for wooden playsets. In addition, we use stainless steel hardware for extra strength.

We value your business. As a Swing Kingdom customer, you can always expect an excellent product along with the very best service we can provide! Thank you for joining the thousands of customers across the nation who chose Swing Kingdom.

- The SK Team



SWING KINGDOM WARRANTY

Swing Kingdom offers an extensive Limited Lifetime Warranty on your backyard playset. Scan here to visit our website for more details, or contact your local sales representative.

Please note that the product colors, availability, and specific details showcased in our print catalog are subject to change without prior notice. For safety and comfort reasons, Swing Kingdom reserves the right to make design and construction changes without notice. Please contact us for more details.



"It's almost like real rock climbing."

Starlyn, Age 8

"We love the swirly slides."

Ana, Age 6

"This (playground) is better than I could imagine. They play hide and seek."

Diane Hurst, Principal, Linville Hill Christian School, Paradise, PA



= 1 of the Thousands of Swing Kingdom Playsets in Back Yards Like Yours!

A STATE OF THE STA



Swing Kingdom

MIGHTY PLAYSETS. SERIOUS FUN.

CONTACT US AT:

CONNECT WITH US ON:







©2024 Swing Kingdom, LLC. All rights reserved.